

Thursday, March 10, 2016

FX Themes/Strategy/Trading Ideas

- Markets may remain divided ahead of the ECB later today, with positive risk appetite plays (FXSI (FX Sentiment Index) inching lower within Risk-Neutral territory) balanced against central bank policy dichotomy. With the Bank of Canada remaining static at 0.50% but coming across as less dovish than expected, the CAD (after surging post-BOC) may remain supported in tandem with the likes of the AUD. Elsewhere, the NZD wiped out after the RBNZ"s surprise 25bps rate cut to 2.25% with Wheeler not ruling out further rate cuts if necessary. With Fed speak effectively shut down in the run up to next week's FOMC, expect investors to continue to rely on non USD-centric cues.
- For today, the market's primary focus will likely be on the ECB policy meeting (1245 GMT), with the central issue being whether Draghi would disappoint or outperform prior market expectations (of a depo rate cut, increase in asset purchases, and even tiered interest rates) of further monetary easing.

Asian FX

- Coupled with a calmer CNY (CNH), the risk appetite environment remains fairly palatable in early Asia with buoyant equities/commodities, the ACI (Asian Currency Index) is expected to be heavy (i.e., soft dollar). On the central bank front, BNM and BOK kept their benchmark rates unchanged as expected with little undue concern towards growth prospects from either central bank although the latter remains somewhat more guarded.
- The **SGD NEER** this morning is hovering in familiar territory around -0.17% below its perceived parity (1.3797) with NEER-implied USD-SGD thresholds essentially unchanged on the day. For today, a generally heavy USD and supportive investor sentiment should keep the USD-SGD top heavy, with the 1.3800 support looking porous ahead of 1.3750.
- The USD-CNY mid-point was fixed higher this morning at 6.5127 from 6.5106 on Wednesday, bringing the CFET RMB Index lower (as expected) to 99.00 from 99.10 on Wednesday. With risk appetite levels at sanguine levels, implied CNY (CNH) expectations may be expected to remain relatively subdued in the near term.

Corporate FX & Structured Products Tel: 6349-1888 / 1881 Fixed Income & Structured Products Tel: 6349-1810

Investments & Structured Product Tel: 6349-1886

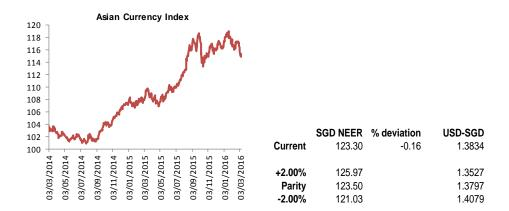
Interest Rate Derivatives Tel: 6349-1899

Treasury Research & Strategy
Tel: 6530-4887

Emmanuel Ng

+65 6530 4073 ngcyemmanuel@ocbc.com





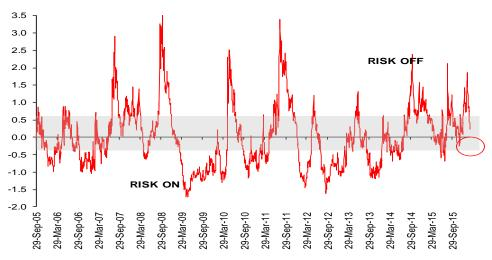
Source: OCBC Bank

G7

- **EUR-USD** It remains to be seen if today's ECB meeting will instigate a range break, with the 200-day MA (1.0977) still serving as a ceiling board. Meanwhile, any significant dovish overtones from Draghi may see the pair take out the 55-day MA (1.0977) towards 1.0900.
- USD-JPY Expect range bound behavior for the USD-JPY in the near term within the borders of 112.00-114.00 (or more broadly, 111.00-114.55) pending further risk appetite cues. At this juncture markets are not actively looking for further BOJ easing overtures and with the BOJ's Kuroda still sounding relatively even handed.
- AUD-USD The AUD-USD could reach higher in the near term but note that the recent run up has been on the back of the commodity complex and concomitant improvement in risk appetite levels. Initial support is seen towards 0.7400 while the pair may contemplate the 0.7500 resistance pending another external push.
- **GBP-USD** The GBP-USD remained land locked on Wednesday and ended relatively unchanged on the day with Brexit concerns being largely priced in for now. Investors may likely retain a buy-dips stance in the current environment with the 55-day MA (1.4374) overhead while 1.4150 may support on any dips for now ahead of 1.4085.



FX Sentiment Index



Source: OCBC Bank

1M Correlation Matrix

	DXY	USGG10	CNY	SPX	MSELCA	CRY	JPY	CL1	VIX	ITRXEX	CNH	EUR
DXY	1.000	-0.374	-0.289	0.409	0.517	0.240	0.537	0.313	-0.458	-0.462	-0.279	-0.949
CHF	0.879	-0.330	-0.568	0.604	0.623	0.584	0.636	0.643	-0.522	-0.658	-0.565	-0.968
JPY	0.537	-0.135	-0.823	0.460	0.272	0.541	1.000	0.483	-0.279	-0.681	-0.802	-0.638
SGD	0.339	-0.346	0.480	-0.307	-0.237	-0.558	-0.195	-0.568	0.344	0.269	0.607	-0.190
AUD	0.054	0.298	-0.478	0.694	0.621	0.833	0.153	0.804	-0.582	-0.630	-0.532	-0.245
PHP	-0.042	-0.266	0.129	-0.635	-0.650	-0.587	0.083	-0.442	0.646	0.593	0.135	0.090
IDR	-0.155	-0.110	-0.188	-0.370	-0.710	-0.208	0.342	-0.313	0.724	0.199	-0.061	0.100
TWD	-0.263	0.063	0.703	-0.490	-0.106	-0.626	-0.676	-0.656	0.228	0.407	0.659	0.375
GBP	-0.264	-0.275	-0.684	-0.049	-0.334	0.450	0.454	0.293	0.435	-0.238	-0.598	0.067
CAD	-0.270	0.095	0.972	-0.574	-0.382	-0.910	-0.763	-0.837	0.290	0.813	0.936	0.490
CNH	-0.279	0.107	0.957	-0.496	-0.450	-0.842	-0.802	-0.763	0.345	0.808	1.000	0.478
CNY	-0.289	0.208	1.000	-0.467	-0.338	-0.857	-0.823	-0.745	0.233	0.806	0.957	0.483
CCN12M	-0.319	0.066	0.784	-0.395	-0.273	-0.582	-0.801	-0.567	0.258	0.566	0.858	0.488
INR	-0.319	-0.111	-0.460	-0.126	-0.558	0.185	0.330	0.083	0.547	0.004	-0.302	0.182
THB	-0.330	-0.068	0.850	-0.728	-0.499	-0.854	-0.727	-0.849	0.520	0.788	0.879	0.529
KRW	-0.339	-0.098	0.462	-0.761	-0.846	-0.736	-0.319	-0.786	0.792	0.679	0.565	0.460
USGG10	-0.374	1.000	0.208	0.249	0.076	-0.022	-0.135	0.072	-0.285	0.057	0.107	0.366
MYR	-0.377	0.101	0.882	-0.527	-0.571	-0.854	-0.725	-0.734	0.442	0.892	0.875	0.527
NZD	-0.465	0.486	0.793	-0.068	-0.118	-0.434	-0.851	-0.328	-0.069	0.573	0.711	0.544
EUR	-0.949	0.366	0.483	-0.523	-0.574	-0.446	-0.638	-0.498	0.466	0.606	0.478	1.000

Source: Bloomberg

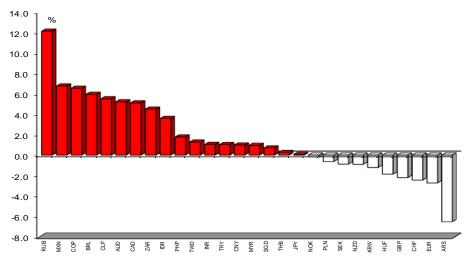
<u>Immedi</u>	ate technic	cal suppo	ort and res	istance le	<u>vels</u>
	S2	S1	Current	R1	- 1
HD HED	1 0024	1 0000	1 0000	1 0001	1 10

S2	S 1	Current	R1	R2
1.0824	1.0900	1.0980	1.0981	1.1000
1.3836	1.4100	1.4196	1.4200	1.4327
0.7246	0.7400	0.7476	0.7500	0.7519
0.6603	0.6622	0.6634	0.6700	0.6785
1.3200	1.3229	1.3294	1.3300	1.3310
112.02	113.00	113.63	114.00	114.64
1.3757	1.3800	1.3837	1.3900	1.3970
1.5073	1.5100	1.5193	1.5200	1.5426
1.2068	1.2100	1.2176	1.2179	1.2200
1.9455	1.9600	1.9643	1.9700	2.0234
1.0117	1.0300	1.0345	1.0368	1.0384
1200.00	1201.56	1250.20	1274.66	1280.70
14.96	15.20	15.29	15.30	15.89
	1.0824 1.3836 0.7246 0.6603 1.3200 112.02 1.3757 1.5073 1.2068 1.9455 1.0117	1.0824 1.0900 1.3836 1.4100 0.7246 0.7400 0.6603 0.6622 1.3200 1.3229 112.02 113.00 1.3757 1.3800 1.5073 1.5100 1.2068 1.2100 1.9455 1.9600 1.0117 1.0300 1200.00 1201.56	1.0824 1.0900 1.0980 1.3836 1.4100 1.4196 0.7246 0.7400 0.7476 0.6603 0.6622 0.6634 1.3200 1.3229 1.3294 112.02 113.00 113.63 1.3757 1.3800 1.3837 1.5073 1.5100 1.5193 1.2068 1.2100 1.2176 1.9455 1.9600 1.9643 1.0117 1.0300 1.0345 1200.00 1201.56 1250.20	1.0824 1.0900 1.0980 1.0981 1.3836 1.4100 1.4196 1.4200 0.7246 0.7400 0.7476 0.7500 0.6603 0.6622 0.6634 0.6700 1.3200 1.3229 1.3294 1.3300 112.02 113.00 113.63 114.00 1.3757 1.3800 1.3837 1.3900 1.5073 1.5100 1.5193 1.5200 1.2068 1.2100 1.2176 1.2179 1.9455 1.9600 1.9643 1.9700 1.0117 1.0300 1.0345 1.0368 1200.00 1201.56 1250.20 1274.66


Source: OCBC Bank







Source: Bloomberg



Source: OCBC Bank

Asia FX Heat Map USD JPY CNY SGD MYR KRW TWD THB PHP INR IDR USD JPY CNY SGD MYR KRW TWD THB PHP INR IDR Source: OCBC Bank



FX Trade Ideas

	Inception		B/S	Currency	Spot	Target S	top/Trailing stop	Rationale	
1	29-Feb-16		s	EUR-USD	1.0923	1.0640	1.1070	Contrasting short term data streams between EZ and US	
2	29-Feb-16		s	USD-CAD	1.3533	1.3135	1.3735	Bottoming crude	
3	03-Mar-16		В	AUD-USD	0.7284	0.7555	0.7145	Stabilizing commodities/equities, coupled with recent upside aussie data surprises.	
4	04-Mar-16		s	USD-SGD	1.3881	1.3630	1.4010	Brightening risk appetite, vulnerable broad dollar	
	STRUCTURA	L							
5	03-Feb-16		s	GBP-USD	1.4401	1.3700	1.4755	Policy dichotomy, Brexit concerns, and space for further NEER depreciation	
6	18-Feb-16		В	EUR-USD	1.1137	1.1825	1.0790	Growing suspicion that the Fed will hesitate	
7	18-Feb-16		s	USD-SGD	1.4034	1.3435	1.4335	USD vulnearbility, stabilization in RMB, equities/commodities	
8	01-Mar-16		s	USD-JPY	112.91	105.00	116.90	Inconsequential G20, dented FOMC prospects, risk aversion, global growth worries	
9	07-Mar-16		В	AUD-USD	0.7412	0.7955	0.7135	Potential risk appetite, abating global growth concerns, static Fed expectations	
	RECENTLY C	LOSED							
	Inception	Close	B/S	Currency	Spot		Close	Rationale	P/L (%)
1	29-Dec-15	10-Feb-16	s	USD-JPY	120.25		113.45	Japanese macro and flow fundamentals may continue to argue for a flat to softer USD-JPY	+5.86
2	10-Feb-16	11-Feb-16	s	USD-JPY	114.50		112.62	Risk aversion + weakened dollar narrative	+1.67
3	04-Feb-16	16-Feb-16	s	USD-SGD	1.4158		1.4035	Dollar may stumble further post- Dudley	+0.85
4	08-Jan-16	22-Feb-16	В	EUR-USD	1.0888		1.1045	Risk of Fed/dollar "disappointment"	+1.42
5	18-Feb-16	24-Feb-16	s	USD-CAD	1.3655		1.3855	Potential for crude to consolidate higher	-1.45
6	26-Feb-16	03-Mar-16	s	GBP-USD	1.3985		1.4170	Slightly dovish BOE stance, referendum concerns.	-1.31
7	19-Feb-16	07-Mar-16	s	USD-JPY	112.84		113.35	Iffy FOMC & background risk aversion	-0.45

Source: OCBC Bank



This publication is solely for information purposes only and may not be published, circulated, reproduced or distributed in whole or in part to any other person without our prior written consent. This publication should not be construed as an offer or solicitation for the subscription, purchase or sale of the securities/instruments mentioned herein. Any forecast on the economy, stock market, bond market and economic trends of the markets provided is not necessarily indicative of the future or likely performance of the securities/instruments. Whilst the information contained herein has been compiled from sources believed to be reliable and we have taken all reasonable care to ensure that the information contained in this publication is not untrue or misleading at the time of publication, we cannot guarantee and we make no representation as to its accuracy or completeness, and you should not act on it without first independently verifying its contents. The securities/instruments mentioned in this publication may not be suitable for investment by all investors. Any opinion or estimate contained in this report is subject to change without notice. We have not given any consideration to and we have not made any investigation of the investment objectives, financial situation or particular needs of the recipient or any class of persons, and accordingly, no warranty whatsoever is given and no liability whatsoever is accepted for any loss arising whether directly or indirectly as a result of the recipient or any class of persons acting on such information or opinion or estimate. This publication may cover a wide range of topics and is not intended to be a comprehensive study or to provide any recommendation or advice on personal investing or financial planning. Accordingly, they should not be relied on or treated as a substitute for specific advice concerning individual situations. Please seek advice from a financial adviser regarding the suitability of any investment product taking into account your specific investment objectives, financial situation or particular needs before you make a commitment to purchase the investment product. OCBC and/or its related and affiliated corporations may at any time make markets in the securities/instruments mentioned in this publication and together with their respective directors and officers, may have or take positions in the securities/instruments mentioned in this publication and may be engaged in purchasing or selling the same for themselves or their clients, and may also perform or seek to perform broking and other investment or securities-related services for the corporations whose securities are mentioned in this publication as well as other parties generally.

Co.Reg.no.:193200032W